

## STP270 - 20/Wem STP265 - 20/Wem STP260 - 20/Wem

# 270 Watt polycrystalline solar module





High module conversion efficiency

Module efficiency up to 16.6% achieved through advanced cell technology and manufacturing capabilities



**Positive tolerance** Positive tolerance of up to 5 W delivers higher output



### Extended wind and snow load tests

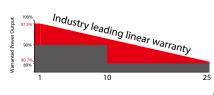
Module certified to withstand extreme wind (3800 Pascal) and snow loads (5400 Pascal) \*

Certifications and standards: IEC 61215, IEC 61730, conformity to CE

### Trust Suntech to Deliver Reliable Performance Over Time

- World-class manufacturer of crystalline silicon photovoltaic modules
- Unrivaled manufacturing capacity and world-class technology
- Rigorous quality control meeting the highest international standards: ISO 9001: 2008, ISO 14001: 2004 and ISO17025: 2005
- Regular independently checked production process from international accredited institute/company
- Tested for harsh environments (salt mist, ammonia corrosion and sand blowing testing: IEC 61701, IEC 62716, DIN EN 60068-2-68)\*\*\*
- Long-term reliability tests
- 2 x 100% EL inspection ensuring defect-free modules

### Industry-leading Warranty based on nominal power



- 97.5% in the first year, thereafter, for years two (2) through twenty-five (25), 0.7% maximum decrease from MODULE's nominal power output per year, ending with the 80.7% in the 25th year after the defined
- WARRANTY STARTING DATE.\*\*\*\* • 12-year product warranty
- 25-year linear performance
- warranty



The Suntech IP68 rated junction box ensures an outstanding waterproof level, supports installations in all orientations and reduces stress on the cables. High reliable performance, low resistance connectors ensure maximum output for the highest energy production.

\* Please refer to Suntech Standard Module Installation Manual for details. \*\*PV Cycle only for EU market.
\*\*\*\* Please refer to Suntech Product Near-coast Installation Manual for details.
\*\*\*\* Please refer to Suntech Product Warranty for details.



ΙΞ

E E

2%

### Withstanding harsh environment

**High PID resistant** 

high resistance to PID

Advanced cell technology and qualified materials lead to

Suntech current sorting

System output maximized by

reducing mismatch losses up to 2% with modules sorted & packaged by amperage

Reliable quality leads to a better sustainability even in harsh environment like desert, farm and coastline



process

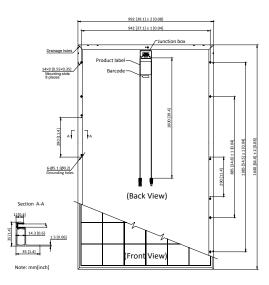
### **Special 4 busbar design** The unique cell design lead

The unique cell design leads tremendous reduction in electrodes resistance and raise in conversion efficiency. Less residual stress, less cell microcracks and hotspot risks.

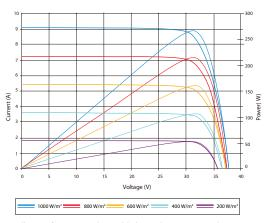
**IP68 Rated Junction Box** 

### **SUNTECH**

### STP270- 20/Wem STP265 - 20/Wem STP260 - 20/Wem



### Current-Voltage & Power-Voltage Curve (270-20)



Excellent performance under weak light conditions: at an irradiation intensity of 200 W/m<sup>2</sup> (AM 1.5, 25 °C), **96.5%** or higher of the STC efficiency (1000 W/m<sup>2</sup>) is achieved

#### **Dealer information**

### **Electrical Characteristics**

STC	STP270-20/ Wem	STP265-20/ Wem	STP260-20/ Wem
Maximum Power at STC (Pmax)	270 W	265 W	260 W
Optimum Operating Voltage (Vmp)	31.1 V	31.0 V	30.9 V
Optimum Operating Current (Imp)	8.69 A	8.56 A	8.42 A
Open Circuit Voltage (Voc)	37.9 V	37.8 V	37.7 V
Short Circuit Current (lsc)	9.15 A	9.02 A	8.89 A
Module Efficiency	16.6%	16.3%	16.0%
Operating Module Temperature	-40 °C to +85 °C		
Maximum System Voltage	1000 V DC (IEC)		
Maximum Series Fuse Rating	20 A		
Power Tolerance	0/+5 W		

STC: Irradiance 1000 W/m<sup>2</sup>, module temperature 25 °C, AM=1.5; Best in Class AAA solar simulator (IEC 60904-9) used, power measurement uncertainty is within +/- 3%

NOCT	STP270-20/ Wem	STP265-20/ Wem	STP260-20/ Wem
Maximum Power at NOCT (Pmax)	198 W	194 W	191 W
Optimum Operating Voltage (Vmp)	28.4 V	28.3 V	28.2 V
Optimum Operating Current (Imp)	6.97 A	6.86 A	6.76 A
Open Circuit Voltage (Voc)	34.9 V	34.8 V	34.8 V
Short Circuit Current (Isc)	7.42 A	7.32 A	7.19 A

NOCT: Irradiance 800 W/m<sup>2</sup>, ambient temperature 20 °C, AM=1.5, wind speed 1 m/s; Best in Class AAA solar simulator (IEC 60904-9) used, power measurement uncertainty is within +/- 3%

#### **Temperature Characteristics**

Nominal Operating Cell Temperature (NOCT)	45±2°C	
Temperature Coefficient of Pmax	-0.41 %/°C	
Temperature Coefficient of Voc	-0.33 %/°C	
Temperature Coefficient of Isc	0.067 %/°C	

### **Mechanical Characteristics**

Solar Cell	Polycrystalline silicon 6 inches	
No. of Cells	60 (6 × 10)	
Dimensions	1640 × 992 × 35mm (64.6 × 39.1 × 1.4 inches)	
Weight	18.2 kgs (40.1 lbs.)	
Front Glass	3.2 mm (0.13 inches) tempered glass	
Frame	Anodized aluminium alloy	
Junction Box	IP68 rated (3 bypass diodes)	
Output Cables	TUV (2Pfg1169:2007)	
	4.0 mm <sup>2</sup> (0.006 inches <sup>2</sup> ), symmetrical lengths (-) 1000mm (39.4 inches) and (+) 1000 mm (39.4 inches)	
Connectors	MC4 compatible	

### **Packing Configuration**

Container	20' GP	40′ HC
Pieces per pallet	30	30
Pallets per container	6	28
Pieces per container	180	840

Information on how to install and operate this product is available in the installation instruction. All values indicated in this data sheet are subject to change without prior announcement. The specifications may vary slightly. All specifications are in accordance with standard EN 50380. Color differences of the modules relative to the figures as well as discolorations of/in the modules which do not impair their proper functioning are possible and do not constitute a deviation from the specification.